Mechansim Design for Social Good

Provision and Targeting for Vulnerable Populations

EC 2020 Tutorial, June 25 and 26

Part 1A

Sera Linardi

Sam Taggart

University of Pittsburgh

Oberlin College

Goal of this Tutorial

Main Question. You wish to transfer goods, services, or cash those with most need. How do you identify these individuals?

Motivating applications.

- Social safety nets. Housing, education, income support, heathcare, job search.
- Development. Asset transfers, health interventions, training.

The Stakes

"Transfers in Cash and In-

Kind," *JEL* 2008

TABLE 2 U.S. Expenditures and Caseloads for Safety Net Programs, 1980 and 2002

	1980 2002		02		
Cash	Expenditure (1980 billions)	Expenditure (2002 billions)	Caseload (millions)	Expenditure (billions)	Caseload (millions)
Temporary Assistance	12.0	26.2	10.6	11.1	5.1
for Needy Families payments Other TANF services	NA	NA	NA	13.4	NA
Earned Income Tax Credit	2.0	4.4	7.0	35.8	19.8
Total Supplemental Security Income (SSI)		17.2	4.1	34.6	6.8
SSI for children	NA	NA	[0.2]	[0.5]	[0.9]
Old Age and Disability Benefits	120.5	263.1	30.9	453.8	46.5
OASDI for Children	[10.3]	[22.5]	[3.3]	[20.4]	[3.9]
Unemployment Insurance	14.1	30.8	9.9	51.6	11.7
Health Care					
Total Medicare	35.0	76.4	28.5	256.8	40.0
Total Medicaid	23.3	50.9	21.6	213.5	49.8
Medicaid (dependent children and their adults)	[6.4]	[14.0]	[14.2]	[54.7]	[37.8]
State Child Health Insurance Program	NA	NA	NA	3.0	5.4
Nutrition					
Total Food Stamps	9.2	20.1	21.1	21.7	20.2
Food Stamps—families with children	[5.5]	[12.1]	[12.7]	[11.7]	[10.9]
School Lunch & Breakfast	3.3	7.2	14.9	8.4	22.7
Supplemental Feeding Program	0.7	1.5	1.9	4.4	7.5
for Women, Infants, and Children					
Housing					
Low-Rent Public Housing	2.2	4.8	NA	8.9	NA
Section 8 & other assisted rental housing	3.1	6.8	NA	20.0	NA
Homeless programs	NA	NA	NA	1.4	NA
Housing Block Grants	NA	NA	NA	1.8	NA
USDA Řural programs	NA	NA	NA	9.3	NA

The Stakes

TABLE 1 Public Expenditures on Four In-Kind Programs, Selected OECD Countries

	Health %GDP 2002	Housing %GDP 2001	Child Care %GDP 2003	Education %GDP 2003	Active Labor Market %GDP 2001
Australia	6.1	0.1	0.4	4.7	0.1
Austria	7.6	0.1	0.6	5.1	0.1
Canada	6.7		0.2	5	0.4
Denmark	7.3	0.7	1.6	7.3	0.2
France	7.9		1.2	5.2	0.4
Germany	8.4		0.4	4.2	0.3
Greece	4.6		0.4	3.9	NA
Ireland	5.4	0.5	0.2	4.3	0.4
Japan	6.5		0.3	3.3	0.1
Netherlands	5.6	0.4	0.5	4.7	0.4
New Zealand	6.4	0.6	0.4	6.5	0.1
Norway	8.2	0.2	1	7.1	NA
Portugal	6.5		0.8	5.3	0.1
Spain	5.2	0.2	0.6	3.8	0.4
Sweden	7.7		1.2	7	0.2
United Kingdom	6.4	1.5	0.6	5	NA
United States	6.6		0.6	5.3	0.2

from Currie and Ghavari,
"Transfers in Cash and In-Kind," *JEL* 2008

Goals of this tutorial

Main Question. You wish to transfer goods, services, or cash those with most need. How do you identify these individuals?

Part 1: Classical toolbox.

- Why target?
- Standard approaches.
- Theoretical groundwork.

Part 2: Beyond the standard theory.

- Behavioral considerations.
- Algorithmic issues in information acquisition.

Framing the issue

We assume the following are relatively fixed:

- Population being screened.
- Resources available for provision.

Broader issues we avoid: Merits of universalism, role of development

We consider variation based on:

- Objective.
 - Social welfare. Maximize function of population utilities.
 - Takeup. Maximize provision to intended recipients.
- Cash vs In-Kind.

Approach	Examples
(Proxy) Means Testing	SNAP, EITC

Means Testing.

- Observe income from tax data.
- Provide to low-income individuals.

Approach	Examples
(Proxy) Means Testing	SNAP, EITC, Progresa

Proxy Means Testing.

- Infer income from ????
- Provide to low-income individuals.

Examples Approach SNAP, EITC, Progresa (Proxy) Means Testing Categorical Medicare, Geogr. Targeting

Categorical Targeting. Provide to those w/ certain obvious features.

Approach Examples

(Proxy) Means Testing	SNAP, EITC, Progresa	
Categorical	Medicare, Geogr. Targeting	
Community-Based	Faith-Based, Development	

Community-Based Targeting. Devolve targeting to local decisionmakers.

Approach Examples

(Proxy) Means Testing	SNAP, EITC, Progresa
Categorical	Medicare, Geogr. Targeting
Community-Based	Faith-Based, Development
Self-Targeting	Public Housing, Forms

Self-Targeting. Impose costs on receipt that discourage non-needy.

Hybrid Approaches

Example 1: US Social Security Disability Insurance

- Extensive paperwork/interview. (ordeal)
- 5-month waiting period w/ no gainful employment. (ordeal/means)
- Screening based on medical history. (proxy means/categorical)

Example 2: Indonesian Poverty Relief

- [Alatas et al. *JPE* 2016] Travel requirement, then PMT.
- [Alatas et al. AER 2012] Community meeting, then PMT. (CBT)

Examples Approach (Proxy) Means Testing SNAP, EITC, Progresa **This** Categorical Medicare, Geogr. Targeting Session Faith-Based, Development Community-Based Next Self-Targeting Public Housing, Forms Session

Can we do this with markets?

[Currie and Ghavari et al. JEL 2008]

Simple Setup:

- Two goods: g (education) and x (cash)
- Mass π^h of high-wealth individuals, π^l low-wealth individuals.
- Wealths: Wh > Wl
- Cobb-Douglas Utilities: u(gi,xi) = log gi + log xi

Welfare Objective: $\pi^h u(g^h, x^h) + \pi^l u(g^l, x^l)$

Production costs: Every unit of g costs p units of cash.

First-Best: Redistribute wealth. All individuals consume W/2 cash, W/2p education.

average wealth

Can we do this with markets?

[Currie and Ghavari et al. *JEL* 2008]

Wealths: Wh > Wl

Cobb-Douglas Utilities: $u(g^i, x^i) = \log g^i + \log x^i$

Welfare Objective: $\pi^h u(g^h, x^h) + \pi^l u(g^l, x^l)$

Consumption w/o redistribution:

Type i consumes Wi/2 cash, Wi/2p education.


Observations:

- Socially suboptimal.

- First-order conditions:

$$\frac{\partial u(g^i,x^i)/\partial g^i}{\partial u(g^i,x^i)/\partial x^i} = p \qquad \qquad \begin{array}{c} \text{Identical} \\ \text{willingness} \\ \text{to pay.} \end{array}$$

- But! $\partial u(g^l,x^l)/\partial g^l>\partial u(g^h,x^h)/\partial g^h$ Distinct marginal utilities.



Can we do this with markets?

[Currie and Ghavari et al. JEL 2008]

Takeaways:


- Redistributive power based only on wtp is constrained.
- If prices are all you have: [Dworczak et al. EC 2018]
- Investment in (costly) targeting might be worthwhile.

Observations:

- Socially suboptimal.

- First-order conditions:

- But! $\partial u(g^l,x^l)/\partial g^l>\partial u(g^h,x^h)/\partial g^h$ Distinct marginal utilities.



Redistribution In Kind

[Currie and Ghavari et al. JEL 2008]

Wealths: Wh > Wl

Cobb-Douglas Utilities: $u(g^i, x^i) = \log g^i + \log x^i$

Welfare Objective: $\pi^h u(g^h, x^h) + \pi^l u(g^l, x^l)$

Redistribution In Kind

[Currie and Ghavari et al. JEL 2008]

Wealths: Wh > Wl

Cobb-Douglas Utilities: $u^{l}(g^{l}, x^{l}) = \log g^{l} + \log x^{l}$

$$u^h(g^h,x^h,g^l) = log g^h + log x^h + .1 log g^l - externality$$

Welfare Objective: $\pi^h u^h(g^h, x^h, g^l) + \pi^l u^l(g^l, x^l)$

Observations:

- In new first-best outcome, glis higher.
- New first-best cannot be implemented with cash transfers.
- New first-best can be implemented with targeted education transfer.

Proxy Means Testing

Setup: Binary classification of "eligible/ineligible" based on current consumption/income levels.

Main Question: How do you learn who is who?

With Tax Data: Easy. Means test.

Without Tax Data: Predict consumption based on observable features.

Example: Indonesian Poverty Relief

[Alatas et al., JPE 2016]

PKH Program: Targeted cash transfers to those below 80% of poverty line.

- Approximately \$130 (~10% of yearly income)
- Conditional* on school attendance, health take-up

Stage 1: Regression

Data: Indonesian National Socioeconomic Survey

- Administered to subpopulation.
- Detailed survey measuring:
 - consumption
 - fine-grained lifestyle



PKH Pro

Stage 1:

Data: Indc

- Administe
- Detailed :

_

ONLY FOR THOSE AGED 10 YEARS OR OVER	30. Sports classification:
18. Do you have trouble doing the following daily activities? Easy 1 Difficult 2 Imposible 3 a. Serve your own d. Taking a trip alone	Light (walking, billiard) Moderate (volley, pingpong, 2 gymnastics) Rather strenuous (mountain biking, jogging) Strenuous (tennis, badminton, football) Very strenuous (rowing, basketball, weightlifting)
b. Light housework c. Buying things/ shop	31. Your work/physical activity is considered: Light 1 Moderate 2 Heavy 3
19. How long have the impairment/handicap in Q.17 and Q.18 been going on?	FOR ALL HOUSEHOLD MEMBERS AGED 15 YEARS AND OVER
20. Did you smoke last month?	32. Did you drive or ride (as passenger) a motor cycle along public road during the last 12 months?
Yes, every day 1————————————————————————————————————	Yes 1 No 2 [to Q.34] 33. If Q.32 = 1, did you wear a helmet?
21. Did you smoke before?	Always 1 Occasionally 3 Often 2 Never 4
Yes, every day 1 Yes, occasionally 2 Not smoking 3——> [to Q.27]	34. Number of sisters of the same mother who have ever married (including those who had died)
22. How long have you stopped smoking?	35. Number of sisters of the same mother still living:
23. How many cigarettes do you smoke every day? cigarettes	36. Number of sisters of the same mother who had died:
24. Your usual kind of cigarettes? White filtered 1 Cigar 5 White unfiltered 2 Self-rolled 6 Clove filtered 3 Incense 7 Clove unfiltered 4 Pipe 8	37. If Q.36 is nonzero, how many died during pregnancy, maternity, or 40 days after pregnancy termination: 38. Name of that who died corresponding
25. Do you often smoke while at home? Yes 1 No 2	39. Month and year of death

Relief

poverty line.

Example: Indonesian Poverty Relief

[Alatas et al., JPE 2016]

PKH Program: Targeted cash transfers to those below 80% of poverty line.

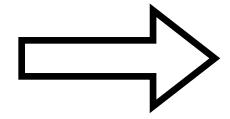
- Approximately \$130 (~10% of early income)
- Conditional* on school attendance, health take-up

Stage 1: Regression

Data: Indonesian National Socioeconomic Survey

- Administered to subpopulation.
- Detailed survey measuring:
 - consumption
 - household traits

regression



Formula predicting consumption in terms of subset of variables.

- high explanatory power
- easy to measure
- costly to manipulate

Example: Indonesian Poverty Relief

[Alatas et al., JPE 2016]

PKH Program: Targeted cash transfers to those below 80% of poverty line.

- Approximately \$130 (~10% of early income)
- Conditional* on school attendance, health take-up

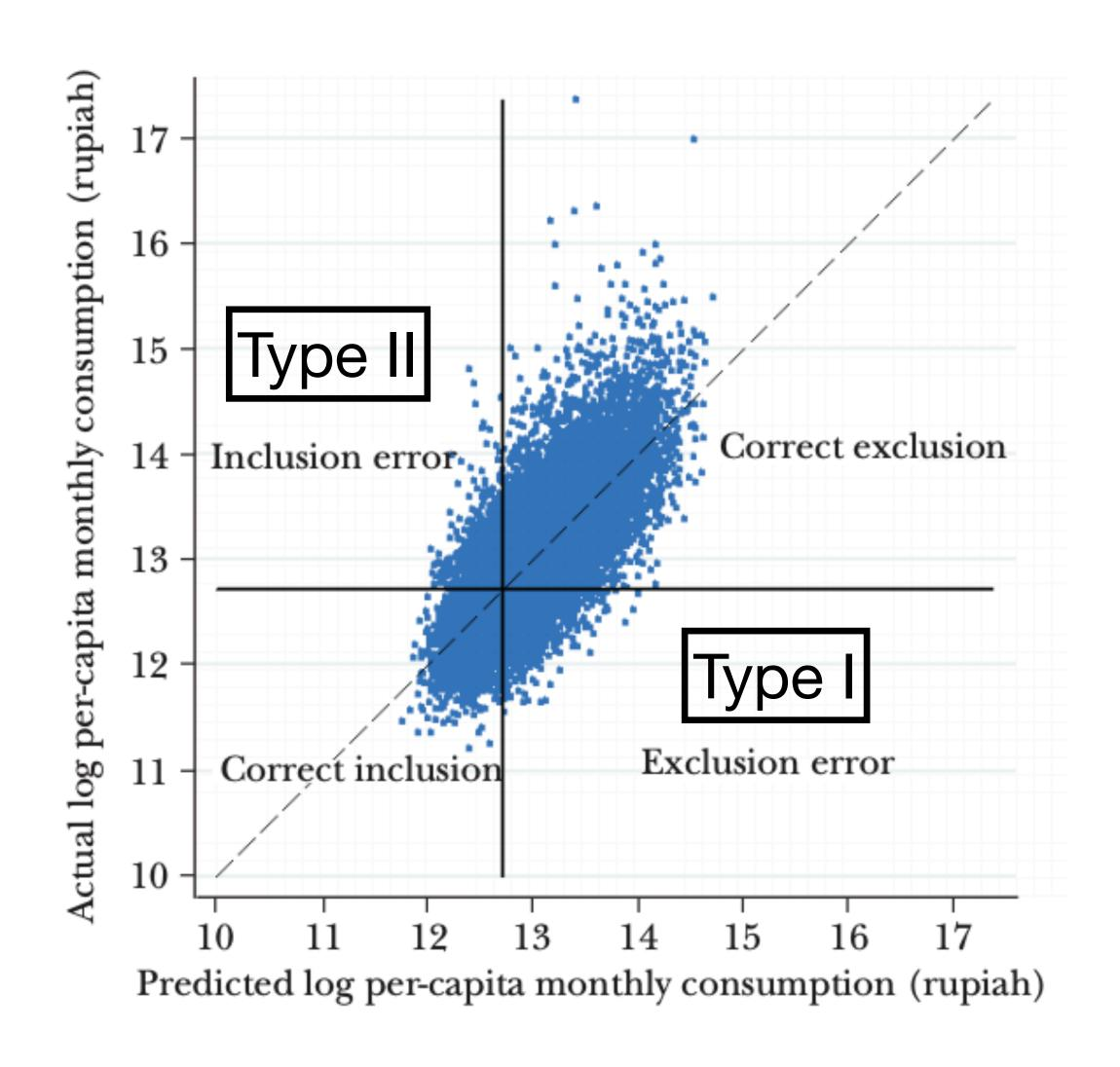
Stage 1: Regression

Stage 2: Eligibility Determination

- Surveyors door to door.
- Universal examination.

Administrative cost per year per recipient: ~\$24

Challenge: Prediction Error



Community-Based Targeting

Approach: Devolve the selection process to local agents

Idea: An individual's community has more information about them

How this can look:

• Local leaders [Alderman, JPE 2002]

Example: Albanian National Assistance

- block grants to each commune
- rough formula from landholdings
- adjusted by commune council

Community-Based Targeting

Approach: Devolve the selection process to local agents

Idea: An individual's community has more information about them

How this can look:

- Local leaders [Alderman, JPE 2002]
- Informant-based wealth ranking [Adams et al., WD 1997]
 - ~5 informants selected (various ways)
 - group clarifies poverty definition
 - group ranks members in community

Community-Based Targeting

Approach: Devolve the selection process to local agents

Idea: An individual's community has more information about them

How this can look:

- Local leaders [Alderman, JPE 2002]
- Informant-based wealth ranking [Adams et al., WD 1997]
- Community meetings [Alatas et al., AER 2012]
 - open-invitation community meeting
 - group clarifies poverty definition
 - group ranks members in community

participatory wealth ranking

Active Methods, Summarized

Proxy Means Testing: Infer income from household traits.

Community Based Targeting: Have community report income.

[Alatas et al., AER 2012]

[Karlan and Thuysbaert, World Bank Econ. Rev. 2019]

Comparing PMT and CBT: Comparable on cost and accuracy.

What's Ahead

Part IB: Economics of Self-Targeting

Part 2: Behavioral and Algorithmic Considerations

- manipulation of means tests
- what is the community measuring?
- how is the community learning?

Q+A